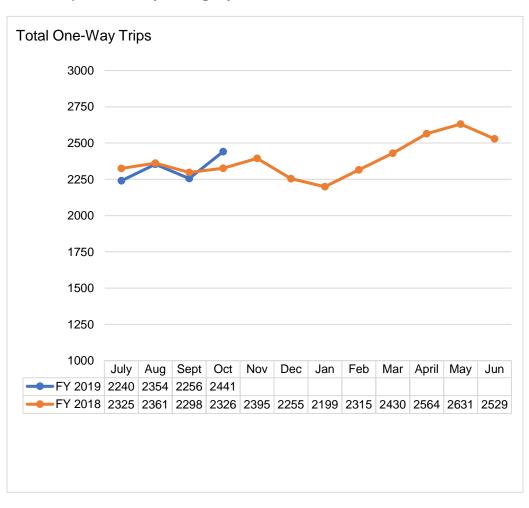
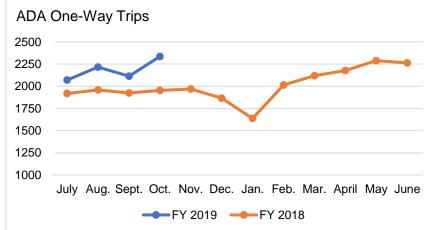


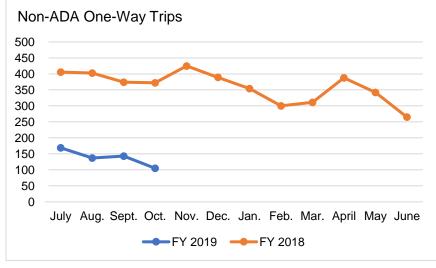
Berkshire Regional Transit Authority

Paratransit Service Performance October 2018

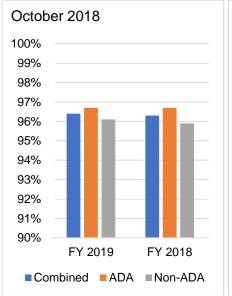
Ridership Trends by Category

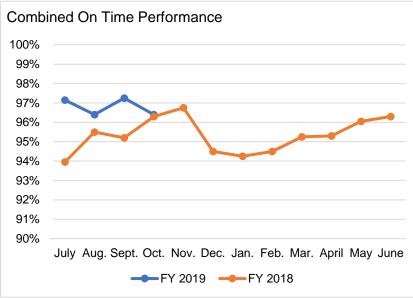






On Time Performance





Customer Complaints (Valid)

Month	FY 19	FY 18	Change
July	0	0	0
Aug.	0	4	- 4
Sept.	0	0	0
Oct.	0	1	- 1
Nov.		2	
Dec.		2	
Jan.		0	
Feb.		0	
Mar.		0	
April		0	
May		0	
June		0	
Total	0	9	- 9

Accidents (Total)

Od	ctober 2018				
5					
4					
3					
2					
1					
0	FY 2019 FY 2018				
■ Total					
■ Preventable					
■ Non-Preventable					

Preventable Accidents

Month	FY 19	FY 18	Change
July	1	1	0
Aug.	1	2	-1
Sept.	0	1	-1
Oct.	1	0	1
Nov.		1	
Dec.		0	
Jan.		0	
Feb.		0	
Mar.		0	
April		1	
May		0	
June		0	
Total	3	6	-3

Passengers with Mobility Devices

